





Investors Presentation November 2021

Company Overview



Brand Turnover

Rs. 12,000+ Crores in FY21

Rs. 10,800+ Crores in FY20

India's Leading
Company dealing
with Manufacturing,
Distribution, Marketing
& Branding

KAMDHENU is Largest

TMT selling brand in India, in the Retail Segment

Kamdhenu Paints - COLOUR

DREAMZ amongst top decorative paint brands

75+ Franchise
Units to
manufacture Steel
Rebars, Structural
Steel Products &
Colour Coated
Profile Sheets

7,500+ Dealers of Steel across India

4,000+ Dealers of Paint spread across India

Sustainable Growth through Creation of Brand 'KAMDHENU'



Pioneer In Franchising Model in Steel Having started as a single unit in Bhiwadi, Rajasthan in 1995, Kamdhenu has evolved into a steel conglomerate, pioneering the franchise led manufacturing model to focus on their core competencies of branding and marketing

Brand's Growing Production Volumes

Kamdhenu Ltd., along with its franchisee manufactures, currently has a production capacity of 38 lakh MT of Reinforcement Steel Bars (TMT Bars) and 5 Lakh MT of Structural Steels (Channels, Angles, Beams & Flats) and 2.5 Lakh MT of colour coated sheets

Diversification into Coatings

In 2008, Kamdhenu set up its own unit for manufacturing of decorative Paints under its flagship brand. The diversification was a major success as Kamdhenu's stellar reputation in construction had a positive resonance in the paints business too

Going from Strength to Strength

From a single state to a national scale, from an entrant in an established market to India's fastest growing player, Kamdhenu has come a long way in a very short span. With multiple growth avenues unfolding seamlessly, the business is set to sustain growth momentum

Brand Campaigns











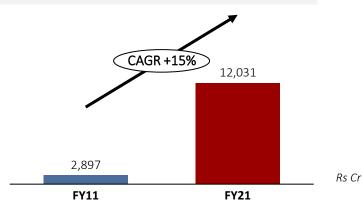


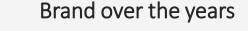




Brand Turnover

Sustainable CAGR @ 15% over 10 years

















Kamdhenu Brand Commands Premium over Best Local TMT Players across the Country

Our Journey



1994-2000 2001-2005 2006-2010 2011-2015 2016-2017 2018-2020 2021

- 1994 Incorporation of
 Kamdhenu Ispat
 Limited
- 1995- Production of Steel Bars
- 2000- Certified for international quality standards ISO 9001 & BIS 1786:1985

- 2004- Innovated franchisee business association model
- 2005- Adopted Modern Technology of CRM Belgium To Manufacture TMT Steel Bars
- 2006 IPO Listed at NSE/BSE
- 2008- Forayed into Decorative Paints Business – COLOUR DREAMZ
- 2013- Launched Kamdhenu SS10000 premium TMT bars
- 2014- Launched Kamdhenu Structural Steel
- 2015- Became largest TMT selling brand in India
- 2016- Name
 Changed from
 Kamdhenu Ispat Ltd.
 to Kamdhenu Ltd. –
 positioned as
 branding and
 marketing company
- 2017- Launched Kamdhenu Nxt – TMT interlock steel for next generation

- 2018 Board recommended to Hive-off of the Paint Division
- 2019 Own Manufacturing Expansion
- 2020 Launched Kamdhenu
 PAS10000 Steel Bar

- Filed draft scheme of arrangement with NCLT on 15th March 2021
- Signed Preity G Zinta as Brand Ambassador for decorative paints business under the brand name KAMDHENU PAINTS
- NCLT approved first motion application of Scheme of arrangement including demerger of paints business on 4th August, 2021

Strong Product Portfolio for all User Segments





Kamdhenu TMT Bars

TMT Bars are thermo-mechanicallytreated through leading world tempcore based technology for high yield strength



Kamdhenu Structural Steel

Produced under franchisee agreement multitude of special contours such as angles, channels, beams, flats, round & square



Kamdhenu – Nxt TMT

Next Generation Interlock Steel and has got the angular double rib design having obtained all the rights to manufacture, market and sell double rib TMT bar



Kamdhenu Colour Max

Colour Coated profile sheets – versatile color metal products make dream building look stylish and elegant



Kamdhenu – PAS 10000

Unique Rib design which gives locking of 360 degree. Its alloy gives it better rust-proof qualities and gives capability to bear more weight. Along with that it also gives double earth-quake prevention to the building



Kamdhenu Paint – COLOUR DREAMZ

Offers a basket of 40+ SKUs of the high end Exterior and Interior Emulsions, Designer Finishes, Stainers, distempers etc.


Awards & Acknowledgements







World's Greatest Brands 2015 amongst Asia & GCC



Asia's Most Promising Brand 2015-16 by World Consulting & Research Corporation



Indian Power Brand 2016 & 2019-20 Award



World's Greatest Brands 2017-18 amongst Asia & GCC

Strong Thrust on Advertising & Promotion Spends



Notable Celebrity Affiliations







Emraan Hashmi



Madhuri Dixit



Kanika Kapoor



Tapsee Pannu



Kangana Ranaut



Malaika Arora



Sonam Kapoor



Dia Mirza



Sonu Nigam



Karishma Tanna



Govinda



Kareena Kapoor



Karisma Kapoor



Anil Kapoor



Brand Promotions, Event Participation
Have Helped Strengthen Dealer Connect
& Expand Visibility

'TARGET KA BADSHAH' – Mega Paints Event for Dealer & Distributor Awards

- Award functions and cultural events on annual basis
- Notable celebrity affiliations through brand promotions, event participations help strengthen emotional connect with dealers where relationships were formative













Brand Promotions – Print, Outdoor Media



Print Media

Medium	Partner Newspapers					
National Newspapers	The Indian EXPRESS	O Dainik Bhaskar	THE FINANCIAL EXPRESS THE ECONOMIC TIMES			
Regional Newspapers	<mark>rajasthan</mark> patrika Rajasthan Patrika	्रजनस्ता (Jansatta)	पंजाब केसरी (Punjab Kesari)			

Outdoor Campaigns







Kamodual Luxury – 'Luxury Ka Double Dose'

- > Social media campaigns to educate consumers about benefit of its products
- Enable people to make the right choice with Kamodual luxury
- > Campaigns to push purchases before festive season



Digital Campaign

Experienced Board of Directors





Mr. Satish Kumar Agarwal Chairman & Managing Director



Mr. Sunil Kumar Agarwal Whole Time Director



Mr. Saurabh Agarwal Whole Time Director



Mr. Sachin Agarwal Whole Time Director



Mr. Ramesh Chand Surana **Director**



Mr. Ramesh Chandra Jain **Director**



Mr. Madhusudan Agrawal **Director**



Mrs. Nishal Jain **Director**



Mr. Harish Kumar Agarwal **CFO**



Steel Business

India's Largest Branded TMT Bars Player

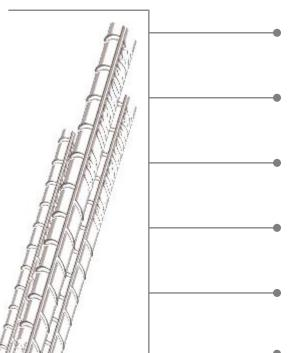














Converted steel commodity into branded product becoming India's Largest TMT Steel Bars brand (Thermo Mechanically Treated) with inhouse capacity of 120,000 MT p.a. *



State-of-the-art **Tempcore Technology** from CRM, Belgium



44 Franchisee Units under "KAMDHENU Brand" steel rebars with the production capacity of **38 Lacs MT p.a.**



4% less weight per meter than normal and 20% more strength



Huge dedicated marketing network of **7,500** dealers



Has **9 grades** and used in all types of construction works ranging from **Buildings to Dams**

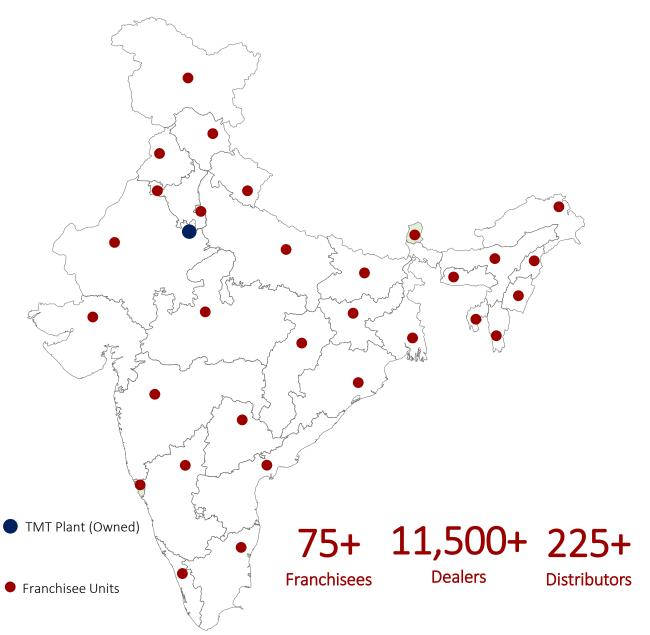




KAMDHENU Nxt and KAMDHENU PAS 10000 are Premium Product Brands

Pan-India Decentralized Manufacturing





Decentralized Outsourced Manufacturing Model

- Communication: Working with a local manufacturer makes the communication process easy. Real time conversations result in a better understanding of the specifics and preferences of the products by the Customer
- Low Minimums: Even the smaller quantity of the orders are delivered efficiently. This will help us penetrate even in the smaller Tier II & III cities of the Country
- Quick Turn-Around Times: Turnover time for manufacturing is faster with diversified manufacturers. The demand forecast is accurately known and the deliveries are planned accordingly
- Transportation Costs: Saving in Freight & Transportation Cost is reduced to a large extent with manufacturing near to the End Customer

Asset Light Business Model...



BRAND LEADERSHIP in STEEL RETAIL

Kamdhenu Group

Innovator – We do Research and introduce new products based on Customer Requirement in the Market



Franchise

Manufactures products based on technology, design and quality specifications provided by Kamdhenu


Dealers / Distributors

Committed chain of Dealers and Distributors connected with Franchisee / Sales Depot created by Kamdhenu

Hierarchy of Marketing Network



Every franchisee is allowed to sell its product in a particular region which is its designated geographical area. Franchisee has to sell through particular distributors.



Every distributor is also assigned a particular region which is its designated geographical area



Every distributor shall facilitate the supply to a set of dealers in the said designated geographical area on exclusive basis

...Creates Long-term Sustainability



Benefits to Kamdhenu



Easy availability of product in all parts of the country



Enhanced revenue and increase in Profitability due to Royalty earned

Win-Win for Franchises



Expertise & Experience

Provide franchise units with expertise and experience for an efficient business



Quality Assurance

Assurance of quality from Kamdhenu gives comfort to end customers



Saving Transportation cost



Increase in Market share



Ready Marketplace

Ready Platform in niche market giving facelift to unorganized sector / new enterprise



Centralized Publicity

Assistance to Centralized Publicity support of Kamdhenu



Improvement in Brand Equity



Ensure quick delivery of Products to consumers



Brand "KAMDHENU"

Franchisee can leverage brand "KAMDHENU"



Bank Funding

Presence and brand grants them easy & zero hassle availability of bank funding



Efficient handling large volumes



Bargaining Power



Marketing Network

Access to Marketing Network across India



Capacity Utilization

Provides exceptional distinctiveness and enables them to earn premium on their products thereby leading to higher capacity utilization

Huge Capacities at ZERO Capex

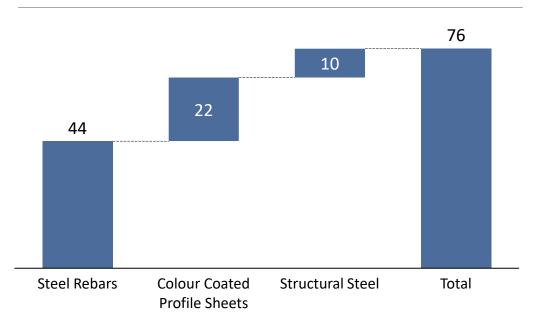


Manufacturing Capacities - Franchisees

Production Capacity:

- Steel Rebars 38 Lacs MT per annum
- Structural Steel 5 Lacs MT per annum
- Coloured Coated Profile Sheets 2.5 Lacs MT per annum

Product wise Total Number of Franchises

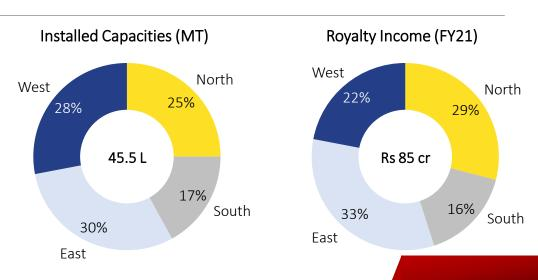


Company Owned - Manufacturing, R&D and T&D

Steel Division: Bhiwadi

- Production Capacity 156,000 MT per annum (Realigned to 120,000 MT to support the future innovation, product development and training to franchise staff)
- Innovation Centre Research & Development and new products / designs based on customer requirement are introduced
- Plant used as training centre for all technical staff deputed at the franchisee's unit - trained on various technical, qualitative and commercial aspects
- Revenue from Own manufacturing for FY21 stood at Rs. 338 cr

Regional Split



Structural Steel - Fastest growing segment











Description

- One such product which continues to pioneer new innovations
- It is counted as one of the most recycled material on Earth, made of 88% castoff product, fully recyclable in the future

Special Contours

- Angles
- Channels
- Beams
- Flats
- Round & Square Pipes

End-user Industries

• Industrial structures, flyovers, bridges, dams, transmission line towers, underground platforms in metro railways and other reinforcement structures across the country

Advantages

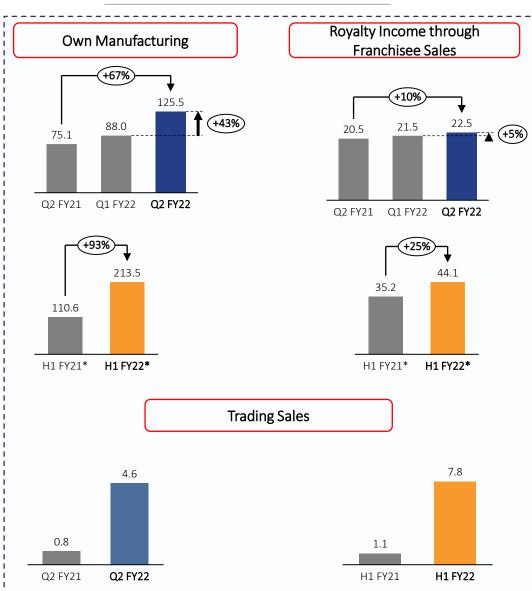
- High Strength and High Ductility
- Superior Bend ability, Weld ability and Straightness
- Available in every state of India
- Economic in Application
- Lower sectional weight and higher strength technique
- Highly cost-effective and save steel

Core Steel TMT Business

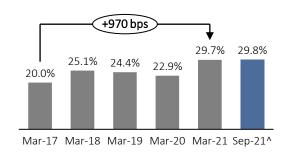


Revenue Break Up

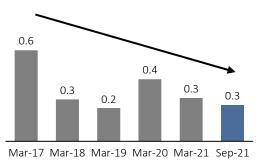
All numbers on standalone basis and in Rs. Cr



Return on Capital Employed (ROCE)



Debt to Equity Ratio



^On annualized basis

Increased Focus on Own Manufacturing & Franchisee Business



Recouped Busines Strategy of Reducing B2B Trading Sales

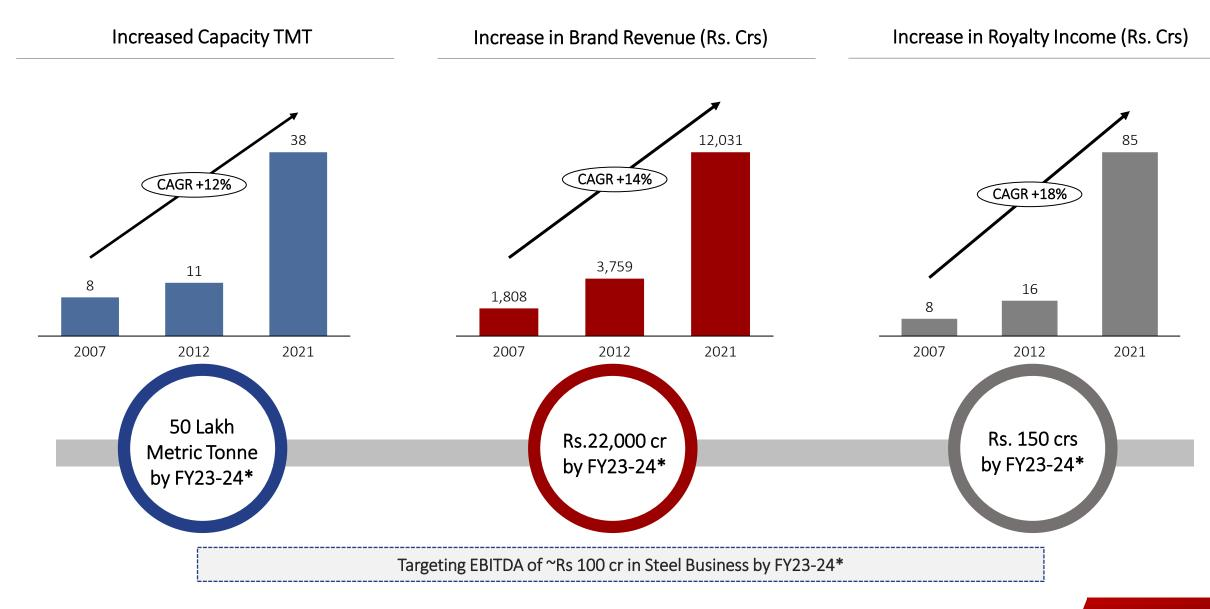
Lower Working
Capital Leading to
Better Capital
Efficiencies

Improved Return Ratios

Ability to Innovate
Newer Products and
Gain Market Share

Strong Growth Outlook in Steel Business





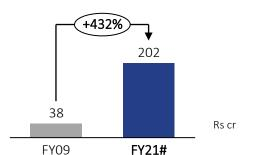


Paints Business

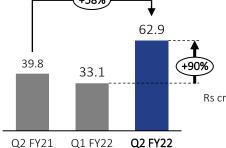
Kamdhenu Paints – Leading Brand in Indian Decorative Paints Segment

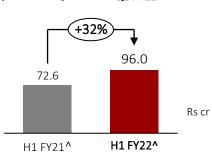


Revenue Growth of ~6x









Inception

Kamdhenu Paints – COLOUR DREAMZ

2008 set up its own unit for manufacturing of decorative Paints under its flagship brand



Amongst the Top Paints

Company in India



Installed capacity of

30,000* KL p.a.

Offerings

- Exterior & Interior Emulsions
- Water based primers
- Wood Finishes
- Aluminium Paints
- Textured & Designer Paints



^{*}Re-aligned capacities for manufacturing of Premium and Texture Paint Products

[^]H1 FY21 performance was impacted due to Covid-19 first wave induced lockdown and H1 FY22 performance was also impacted by Covid-19 second wave induced lockdown restrictions of varying degrees across different regions of the country

Extensive Product Portfolio



Emulsions

Type

Exterior





Premium

Weather Supreme



Weather Classic



Regular

Shield



Kamo Hi Sheen



Velvety



Sheen & Shine



Kamo Beauty



Kamo Silky



Kamo Blaster

Primers

Type

Water Based

Solvent Based





Kamo Dual Primer



Kamo Sealer



Wood Primer



Red Oxide



Regular

Universal Primer (ST)

Distempers

Distempers



Kamosilky



Bunty



Dual Range of Products











Kamo Dual Gold

Enamels



Kamolite (High Gloss Enamel)

Extensive Product Portfolio



Stainers, Specialty and Other Coatings

Designer & **Textured Paints**



Kamo Super Mettalica

Kamwood Wood Coatings



NC Lacquer



Melamine



NC Sanding Sealer



Kamdhenu PU

Machine Colorants Stainers



Kamotint -Universal Stainers



Colorants

Construction Chemicals



Kamocrete CRP Concrete Repair Product



Kamoproof ALW WATER PROOFING COMPOUND FOR CEMENT MORTAR AND CONCRETE

Wall Putty



Kamoplast Wall Putty



Kamocare Wall Putty

Other Products

Kamoshine Luster Aluminum Paints, Kamoshine GP Aluminium Paint, Road Marking Paints, Kamolite Roof Paint, Kamolite Heat Resistant Paint, Kamolite Stoving Paint & Kniefing Paste Filler

New Products



Kamo Superstar



Kamorich



Weather Classic Max



Kamo Star Putty



Emulsion

Kamo Star Interior



Kamo Star Exterior

Niche Products with High Potential



Premium Wood Finish



- Kamwood Premium Wood finishes works to protect and decorate wooden surfaces
- ➤ It is clear in colour and highlights the natural grain of wood, enhancing the look and feel of the surface
- ➤ The coat is moisture, fungus, heat resistant adding to the life of the wood surface
- It can be applied to interiors and exterior

Water Proofing Solutions



- Our specialized water proofing solutions are an aid to the household and industrial demands
- We have set up its ultra-modern mechanized division for the development of variety of construction chemicals
- Strict surveillance on behalf of proficient engineers with technical expertise is done so as to ensure the fineness of the product quality

Floor Coat



- ➤ Kamo Floor Coat (KFC) is a specialized paint (based on Fast Track Emulsion) specially formulated for Exterior / terrace floor tiles, cement tiles and any walkways or plain cemented surfaces
- Aimed at the segment having independent houses, bunglows, hotels, cooperative housing societies and resorts for giving a better looks to the cement floors

Dual Primer



- ➤ It's a unique primer which can be applied on the walls at exteriors and interiors both
- ➤ It gives dual benefits to dealers as they have to keep lesser inventory at shops followed with to the end consumer who doesn't have to buy two different primers for the same house, it will be economical to his pocket as well

Signed Bollywood Celebrity & Entrepreneur Preity G Zinta as Brand Ambassador







Signed ace Bollywood celebrity and entrepreneur, Preity G Zinta as Brand Ambassador for decorative paints business under the brand name **KAMDHENU PAINTS**

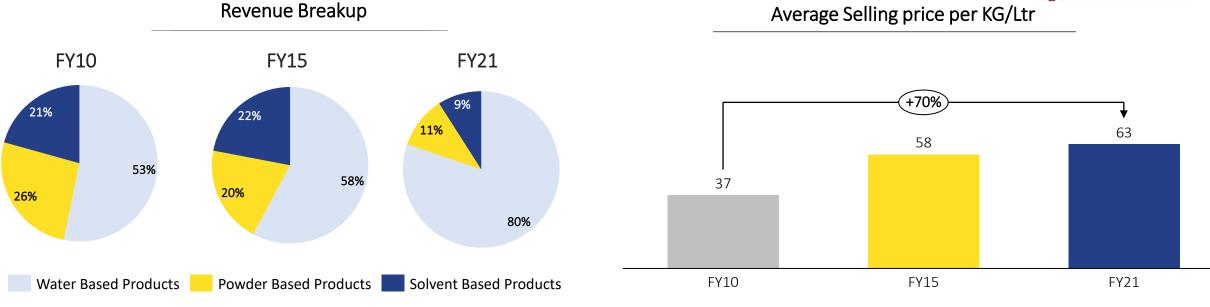
This collaboration will help enhance the brand's pan-India reach and recall, helping catapult the brand as the preferred consumer choice

Preity G Zinta's inclusion as the Brand Ambassador is set to blend perfectly with the ethos of the brand, aptly representing a modern woman who performs every role seamlessly with her wide appeal across demographics

On her association with Kamdhenu, **Preity G Zinta**, said, "I am truly excited for my association with Kamdhenu Paints. I am happy to be a part of Kamdhenu family. Kamdhenu Paints is a reputed brand built on the touchstone of quality, integrity and commitment to its customers. There was a lot of common ground given the strong culture of innovation and the constant need to adapt to changing preferences. I look forward to our journey together."

Focused on Premiumization of Portfolio



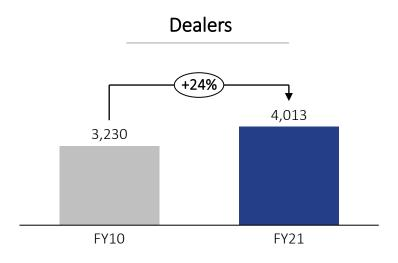


Entry strategy in initial years focused on affordable variants like powder-based paints, putty, distempers etc. to first gain the confidence and loyalty of the dealer & painter network After having achieved rapid growth and a good base and with dealer relationships cemented, the brand decided to prioritize premium offerings, gradually reducing the low-priced dealers to focus on premium dealers

With renewed focus on premium products, innovative ideas such as designer galleries, rewarding schemes & incentives and a refreshed branding & advertisement campaign, the company has been able to achieve 43% share of premium products and increased the dealer count to 4,000+

Well-Entrenched and Highly Incentivised Dealer Network





Strong Relationship with Dealers



Target linked incentives in form of gifts-in-kind, gift vouchers, coupons



Best-in-class dealer margins on all products of paints products



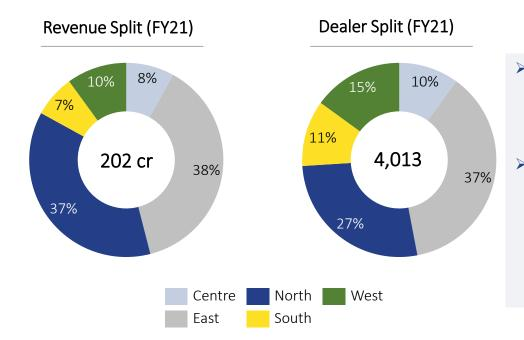
An annual awards program to appreciate and encourage of healthy competition amongst the dealers (Target Ka Badshah)



Company sponsored trips to domestic and overseas tourist circuits



Invitation to company's cultural events, get-togethers etc.



- Kamdhenu's sales are more concentrated in North & East India owing to a denser older dealer base in the region
- The current dealer proportion in other regions is higher than the revenue contribution of these regions, providing scope for significant volume expansion in the future on existing investments

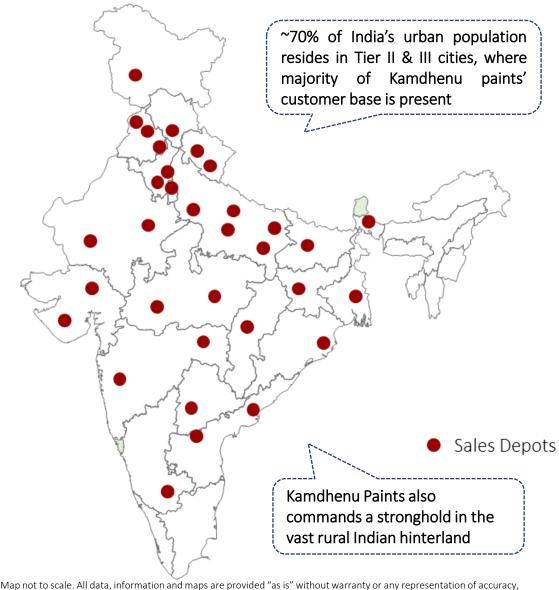
Penetration can be easily tripled in 5 years

- Current scale at 4,000+ dealers of 50,000+ dealers in India
- Penetration can be easily tripled in 5 years through new dealers across regions
- ➤ Better understanding of various mini-markets, presence in all key states and strong track record with existing dealers will drive next phase of dealer addition

Prominence in India's Emerging Cities

KAMDHENU PAINTS

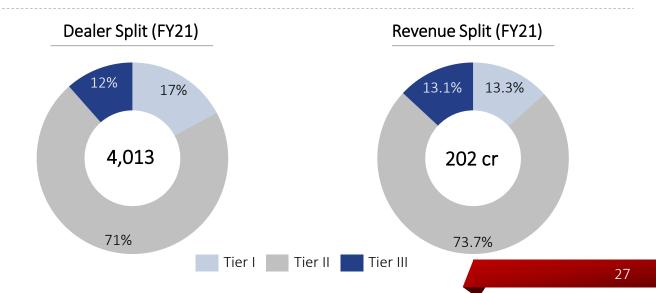
Prominence in Tier I, II & III Cities through 33 Sales Depots



Focused strategy to set base in the smaller Indian towns identifying an underserved gap in the paint industry

Leveraged Group's deep networks through the steel business to attract professional and loyal dealers and painters in these towns, creating a niche market for itself

Kamdhenu commands strong market share in many sections of the North and East markets



State-of-the-art Manufacturing Facilities & Infrastructure



Manufacturing Facilities – Quick Facts

Facilities	Production Capacity (in KL)	Revenue Potential (Rs cr)
Own Production Plant at Bhiwadi, Rajasthan, capacity re-aligned for manufacturing of Premium and Texture Paint Products	30,000	450
Contract Manufacturing at Udaipur, Punjab and Ghaziabad for Putty, Distempers, Primers and Enamels	36,000	150
Total	66,000	600

- > Re-aligned capacity at Own Manufacturing plant for Premium and Texture Paint Products
- Quality assurance at Outsourced Units by deputing own technical team at the manufacturer's plant
- > Optimal utilization of the existing capacity coupled with a strong distribution network could result in immediate capture of a significant market share

Robust Tinting Infrastructure

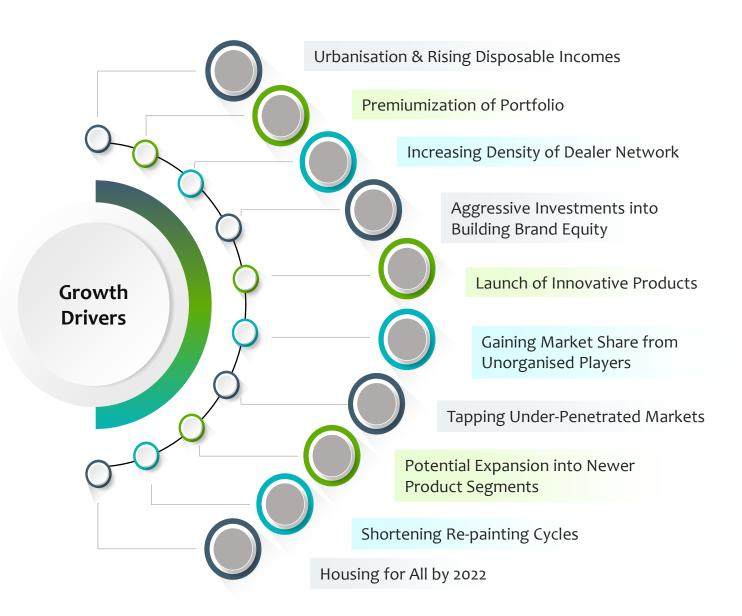
- > 1,600+ tinting machines installed at dealer outlets to make wide range of shades by mixing Colorant from Computerized tinting machine with the paint bases
- Minimizes inventories and ensures just-in-time delivery of the precise amount of paint
- Reduces disposal of excess paint as hazardous waste
- Reduces labor requirements and space for handling and storage of paint inventory
- Reduces procurement costs for new paint

Update on Paint Business

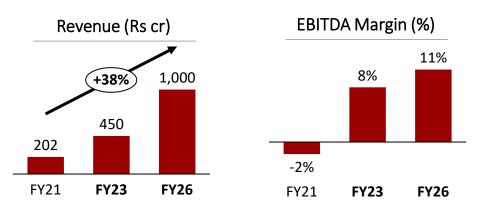
- ➤ Post the fire incident in Q1 FY20, the Company outsourced production from third party manufacturers, ensuring quality standards
- The own Paint Factory of the Company situated at Chopanki, Alwar, Rajasthan, which was under partial operations post fire incident in April 2019, is now fully functional and operational with the state-of-the-art facility and upgraded manufacturing capabilities
- > Fully received the insurance claim of Rs.15.44 crs. towards the loss of stocks
- > Insurance claim towards building, plant & machinery is under process and expected to be received within this financial year

Growth Strategies & Next 5-yr Vision





Rapid Revenue Growth Potential with Margin Expansion



Expand pan-India visibility through aggressive spend on advertising and promotions

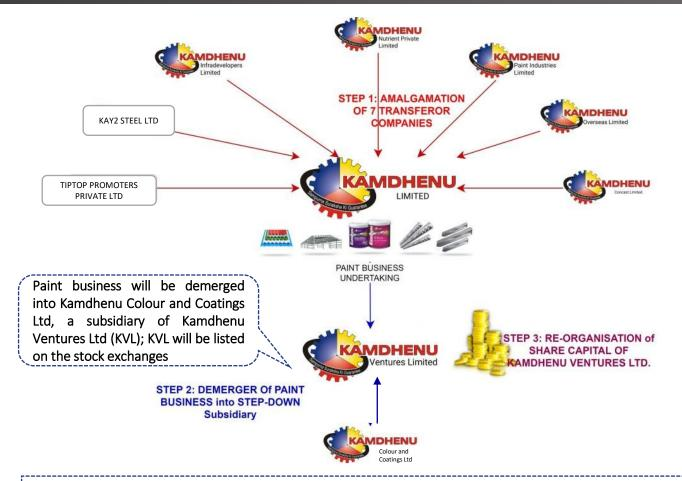
Increase sales penetration in South India by tie up with contract manufacturer

Targeting urban markets through institutional sales

Robust hiring plan, ERP tools and IT-aided distribution infrastructure

Scheme of Arrangement





- ✓ Amalgamation of Kamdhenu Concast Ltd, Kamdhenu Overseas Ltd, Kamdhenu Paint Industries Ltd, Kamdhenu Infradevelopers Ltd, Kamdhenu Nutrients Pvt Ltd, Kay2 Steel Ltd and Tiptop Promoters Pvt Ltd with Kamdhenu Ltd
- ✓ To simplify and streamline the promoter shareholding structure across multiple companies
- ✓ To remove multiple layers of the holding companies in tune with the Government policy
- ✓ Result in significant reduction in multiplicity of legal and regulatory compliances which at present is required to be made separately by the Transferor Companies and the Transferee Company

Rationale for Proposed Demerger

- Better management focus & operational flexibility and facilitate businesses to independently pursue their growth plans through organic / inorganic means
- Enable both companies to raise necessary funds, invite strategic investors, employ specialized manpower, etc., thereby creating a platform to pursue next level of growth
- Strengthen, consolidate and stabilize the business of these companies and facilitate further expansion and growth of their respective businesses
- Facilitate administrative convenience, ensure optimum utilization of various resources and result in significant operational efficiencies
- Aimed at maximising shareholder value providing them an opportunity to participate in the business of their choice based on their risk-reward profile
- The draft scheme of arrangement including the demerger of paints business in a separate company has been filed with the Hon'ble National Company Law Tribunal, Chandigarh Bench, for its approval on 15th March, 2021 whereas NSE and BSE have already issued its observation letter on the scheme of arrangement on 28th September, 2020.
- NCLT has approved the First Motion application of the Scheme of Arrangement including the demerger of Paint Business of the Company into a separate listed entity on 4th August, 2021
- Post approval of the scheme of arrangement by the equity shareholders, secured creditors and unsecured creditors of the Company in their respective meetings held on 25th September, 2021 under the supervision of NCLT, Chandigarh bench, the Company has filed 2nd Motion petition physically with NCLT for its approval on 5th October, 2021



Overall Financials

Management Comment on Q2 FY22 Results





Commenting on the results, **Mr. Satish Kumar Agarwal, Chairman & Managing Director said:** "With rapid pace of vaccination witnessed in the country and significant drop in covid cases and unlocking of the economy, there has been revival in demand. A lot of confidence is evident post 2nd wave of Covid which will augur well for operations of businesses and should enable a more stable and conducive operational environment. Q2 FY22 has been healthy quarter with overall revenues of Rs.215.5 crores, EBITDA of Rs.14 crores and PAT of Rs.7.7 crores.


Coming to our paints business, we have clocked revenue growth of 58% YoY in Q2 FY22. We have seen good demand traction for our products. I am pleased to share that our own paint factory at Chopanki, Rajasthan which was under partial operations post fire incident is fully functional now. With state of art facility and upgraded manufacturing capabilities, our Company is ready to fulfill the demand for products from this facility. Our focus is on expanding our pan-India visibility through aggressive spends on advertising and promotions. We expect with increasing consumer preference for home upgradation and renovation, demand for paint products will remain strong.


In our steel segment we have reported a revenue growth of 58% YoY to Rs. 152.7 crores in Q2 FY22. We have witnessed robust demand for steel products which was on back of increased construction and railway activities. During Q2 FY22, there was mismatch in demand and supply which led to fall in realizations as against raw material prices which did not come down due to unprecedented increase in coal price. However, currently the prices of finished products are back to Q1 FY22 level and we expect good growth momentum ahead.

With Government's impetus for infrastructure creation and pick up in real estate projects, we expect increase in demand for steel and paint products going ahead. We command a dominant market share in the organized retail segment of steel and paint industry. With our strong brand, new product categories in decorative paints, marketing and distribution network and unique asset light model, we are well placed to capture any opportunities in future. We aspire to align our brands as brands of people's choice and increase our brand turnover to 22,000 Crores by FY 2023-24."

Revision in Credit Rating for Bank Facilities by CARE Rating





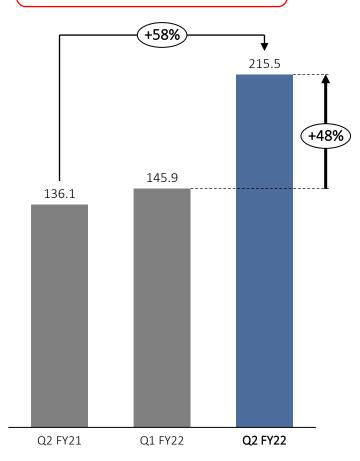


The Company has received the Rating Rationale from CARE on 6th October, 2021

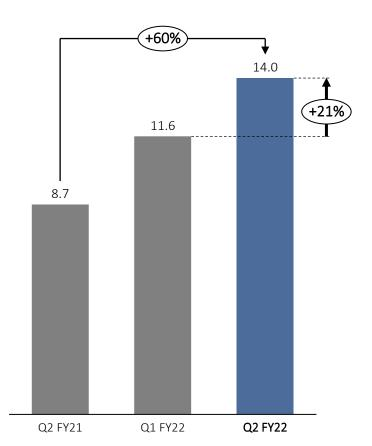
Quarterly Result Trend



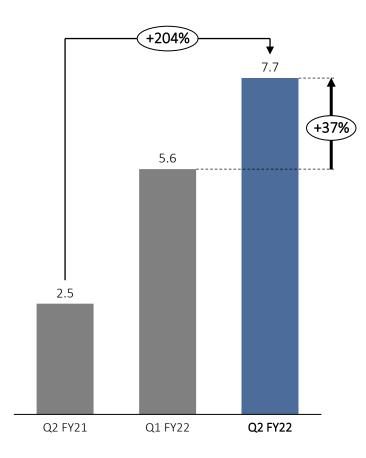
Revenues from Operations (Rs. In Crores)



EBIDTA (Rs. In Crores)

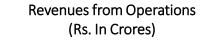


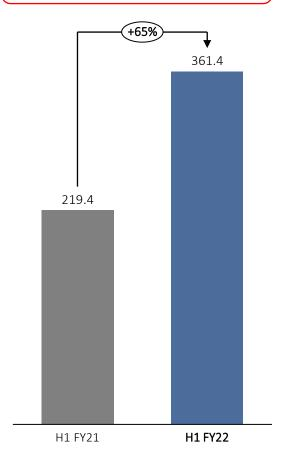
PAT (Rs. In Crores)



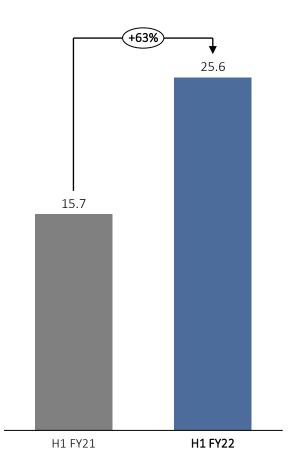
Half Yearly Result Highlights



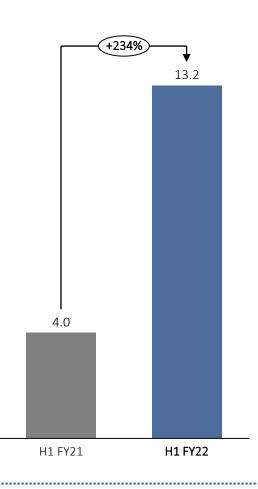




EBIDTA (Rs. In Crores)



PAT (Rs. In Crores)



H1 FY21 performance was impacted due to Covid-19 first wave induced lockdown and H1 FY22 performance was also impacted by Covid-19 second wave induced lockdown restrictions of varying degrees across different regions of the country

Q2 & H1 FY22 - Statement of Profit & Loss



Particulars (Rs. Crs.)	Q2 FY22	Q2 FY21	Y-o-Y	Q1 FY22	Q-o-Q	H1 FY21^	H1 FY22^	Y-o-Y
Net Revenue from Operations	215.5	136.1	58%	145.9	48%	361.4	219.4	65%
Cost of Material Consumed	146.4	78.8		91.3		237.8	112.3	
Purchase of Stock-in-Trade	21.5	14.0		14.1		35.6	23.5	
Change in Inventories	-8.2	0.5		-7.4		-15.6	9.1	
Total Raw Material	159.8	93.3		98.0		257.8	144.9	
Employee Expenses	15.5	12.3		13.6		29.0	22.1	
Other Expenses	26.3	21.8		22.7		48.9	36.7	
Other Income	0.9	1.1		0.9		1.8	2.0	
Depreciation	2.3	2.1		2.3		4.6	4.3	
EBIT	12.6	7.7	63%	10.2	23%	22.8	13.4	70%
Finance Cost	2.6	3.9		2.7		5.2	7.6	
Exceptional Items	0.0	0.0		0.0		0.0	0.0	
Profit Before Tax	10.0	3.8	160%	7.5	33%	17.5	5.8	203%
Tax	2.3	1.3		2.0		4.3	1.8	
Profit After Tax	7.7	2.5	204%	5.6	37%	13.2	4.0	234%
EPS	2.84	0.94		2.07		4.91	1.48	

On Standalone Basis;

[^]H1 FY21 performance was impacted due to Covid-19 first wave induced lockdown and H1 FY22 performance was also impacted by Covid-19 second wave induced lockdown restrictions of varying degrees across different regions of the country

Balance Sheet as on 30th September 2021



Particulars (Rs. Crs.)	Sep 2021	Mar 2021
Equity Share Capital	26.9	26.9
Other Equity	178.9	167.8
Total Equity	205.9	194.8
Financial Liabilities		
Borrowings	15.8	2.4
Lease Liabilities	4.3	5.1
Other Liabilities	7.9	7.4
Provisions	4.3	4.2
Deferred Tax Liabilities (Net)	5.0	5.4
Total Non Current Liabilities	37.3	24.4
Financial Liabilities		
Borrowings	72.5	91.3
Lease Liabilities	1.9	1.5
Trade Payables	108.3	102.7
Other Financial Liabilities	7.8	7.4
Other Current Liabilities	8.0	8.4
Provisions	0.7	0.7
Current Tax Liabilities (Net)	0.0	
Total Current Liabilities	199.2	211.9
Total Equity and Liabilities	442.4	431.1

Particulars (Rs. Crs.)	Sep 2021	Mar 2021
Non Current assets		
Property, Plant and Equipment's	84.6	85.8
Capital Work in Process	3.4	0.8
Right of Use Assets	4.6	5.0
Goodwill on Consolidation	-	-
Financial Assets		
Investment in Subsidiary	0.0	0.0
Investments	2.2	2.4
Loans	0.1	0.1
Other Financial Assets	3.0	3.0
Other Non-Current Assets	10.7	11.1
Total Non Current Assets	108.7	108.1
Current Assets		
Inventories	84.9	67.3
Financial Assets		
Investment	7.8	6.2
Trade Receivables	209.1	199.5
Cash and Cash Equivalents	1.4	2.4
Bank Balances	3.9	1.7
Loans	0.6	0.4
Other Financial Assets	10.5	26.1
Other Current Assets	15.5	19.5
Total Current Assets	333.7	323.0
Total Assets	442.4	431.1

On Standalone Basis

Cash Flow Statement as on 30th September 2021



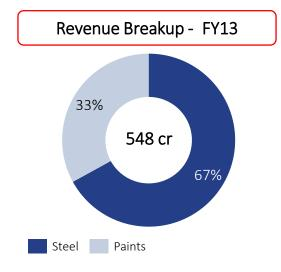
Particulars (Rs. Crs.)	Sep-21	Mar-21	Sep-20
Net Profit Before Tax	17.5	21.0	5.8
Adjustments for: Non Cash / Other Items	9.4	32.6	11.7
Operating profit before working capital changes	27.0	53.5	17.5
Changes in working capital	-4.6	2.7	-0.2
Cash generated from operations	22.4	56.2	17.3
Direct taxes paid (net of refund)	-4.6	-6.0	-2.2
Net Cash from Operating Activities (A)	17.8	50.2	15.0
Net Cash from Investing Activities (B)	-7.3	-9.6	-3.5
Net Cash from Financing Activities (C)	-11.5	-40.9	-11.6
Net Decrease in cash and cash equivalents (A+B+C)	-1.0	-0.3	-0.1
Add: Cash & Cash equivalents at the beginning of the period	2.4	2.7	2.7
Cash & Cash equivalents at the end of the period	1.4	2.4	2.6

On Standalone Basis

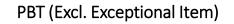
Consistent Financial Performance

KAMDHENU GROUP

On Standalone Basis

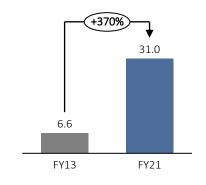


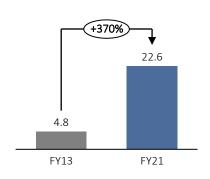






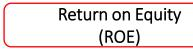


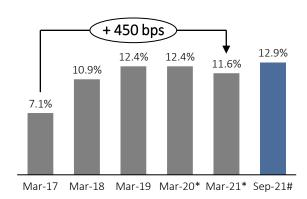




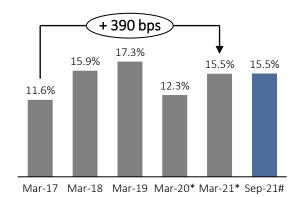
Revenue Breakup – FY21[^]



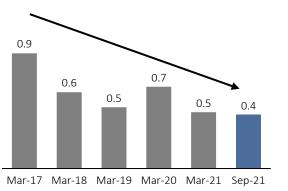




Return on Capital Employed (ROCE)



Debt to Equity Ratio (D/E)



^{**}Adjusted PAT for Exceptional Items & Tax calculated at normal tax rate after adjusting for deferred taxes

Historical Profit & Loss Trend



Particulars (Rs. Crs)	FY21	FY20	FY19	FY18	FY17	FY16	FY15	FY14	FY13
Revenue	625.2^	923.8^	1,232.4	1,179.8	824.9	841.2	968.0	921.7	547.5
Total Raw Material Cost	428.9	710.5	972.9	968.8	634.8	667.8	821.9	793.8	427.8
Employee Expenses	48.0	50.2	47.2	40.5	34.0	30.9	24.1	21.9	21.2
Other Expenses	98.5	156.9	158.8	126.8	123.5	110.9	92.1	81.0	77.5
Other Income	3.5	0.6	0.4	0.7	0.5	0.5	0.4	0.4	0.9
Depreciation	8.7	8.4	7.4	7.7	7.7	5.2	5.4	4.7	4.3
EBIT	44.6	36.6	46.5	36.7	25.5	26.9	24.9	20.6	17.6
Finance costs	13.6	11.9	11.5	12.3	13.7	14.5	13.0	11.4	11.0
PBT	31.0*	24.7*	34.9	24.4	11.7	12.4	11.9	9.2	6.6
Tax	8.4#	2.4#	12.5	8.7	3.6	4.3	3.9	3.3	1.8
PAT	22.6#	22.3#	22.5	15.7	8.1	8.1	8.0	6.0	4.8

Note:

On Standalone Basis

^{*} Excluding Exceptional Item

[#] Adjusted PAT - Excluding Exceptional Items & Tax calculated at normal tax rate after adjusting for deferred taxes

[^]Revenue is net of discounts and credit notes etc. issued under various schemes offered by the respective operating segments of the company

Safe Harbor



This presentation and the accompanying slides (the "Presentation"), which have been prepared by **Kamdhenu Limited** (the "Company"), have been prepared solely for information purposes and do not constitute any offer, recommendation or invitation to purchase or subscribe for any securities, and shall not form the basis or be relied on in connection with any contract or binding commitment what so ever. No offering of securities of the Company will be made except by means of a statutory offering document containing detailed information about the Company.

This Presentation has been prepared by the Company based on information and data which the Company considers reliable, but the Company makes no representation or warranty, express or implied, whatsoever, and no reliance shall be placed on, the truth, accuracy, completeness, fairness and reasonableness of the contents of this Presentation. This Presentation may not be all inclusive and may not contain all of the information that you may consider material. Any liability in respect of the contents of, or any omission from, this Presentation is expressly excluded

Certain matters discussed in this Presentation may contain statements regarding the Company's market opportunity and business prospects that are individually and collectively forward-looking statements. Such forward-looking statements are not guarantees of future performance and are subject to known and unknown risks, uncertainties and assumptions that are difficult to predict. These risks and uncertainties include, but are not limited to, the performance of the Indian economy and of the economies of various international markets, the performance of the industry in India and world-wide, competition, the company's ability to successfully implement its strategy, the Company's future levels of growth and expansion, technological implementation, changes and advancements, changes in revenue, income or cash flows, the Company's market preferences and its exposure to market risks, as well as other risks. The Company's actual results, levels of activity, performance or achievements could differ materially and adversely from results expressed in or implied by this Presentation. The Company assumes no obligation to update any forward-looking information contained in this Presentation. Any forward-looking statements and projections made by third parties included in this Presentation are not adopted by the Company and the Company is not responsible for such third party statements and projections.

For further Information, please contact:



CIN: L27101HR1994PLC092205

Mr. Harish Kumar Agarwal Group CFO & Head-Legal hkagarwal@kamdhenulimited.com

www.kamdhenulimited.com



CIN: U74140MH2010PTC204285

Mr. Rahul Agarwal/ Ms. Khushbu Shah

+91 9821438864 / +9820601181

rahul.agarwal@sgapl.net/ khushbu.shah@sgapl.net www.sgapl.net